

Cryo-EM and ED are driving structural studies at the University of Warsaw

Tomasz Góral¹ Szymon Sutuła¹ and Krzysztof Woźniak^{1,2,3} ¹ Centre of New Technologies, University of Warsaw, Poland ² Biological and Chemical Sciences Research Centre, University of Warsaw, Poland

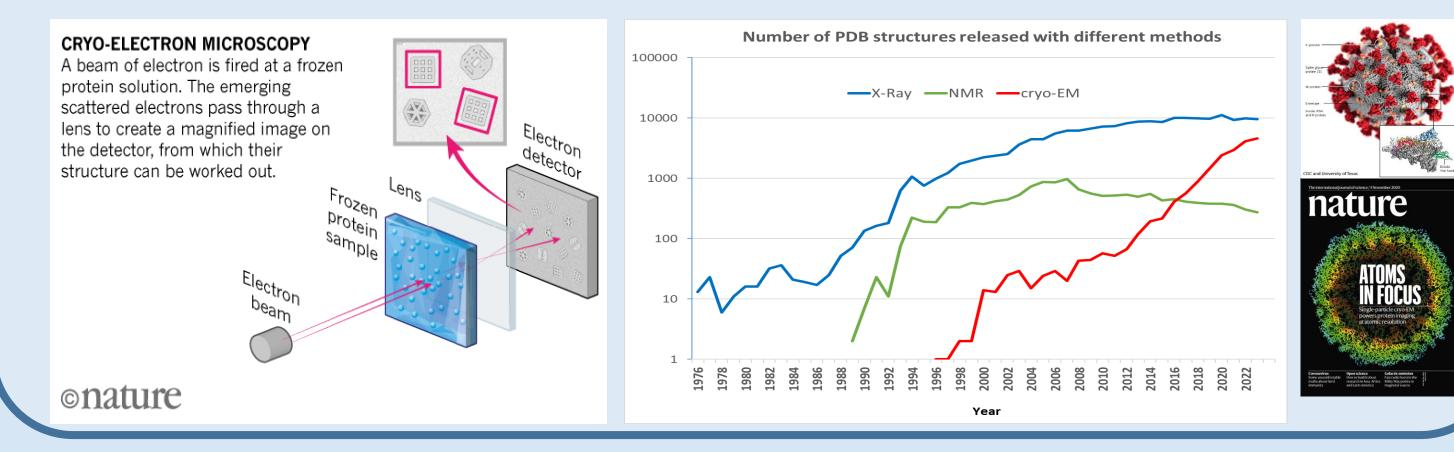
³ Department of Chemistry, University of Warsaw, Poland

What is cryo-EM?

Cryo-electron microscopy (cryo-EM) allows for structural determination of various biological compounds (e.g. proteins) as well as small chemical compounds. Over the recent years it has revolutionised the field of structural biology and was awarded the Nobel Prize in 2017.

Who we are?

Our Core Facility is one of the two cryo-EM facilities in Poland. It is localised at the Centre of New Technologies, University of Warsaw at the Ochota Campus. We are equipped with the state-of-the-art 200kV Glacios microscope with Falcon3EC and Ceta-D cameras (for imaging




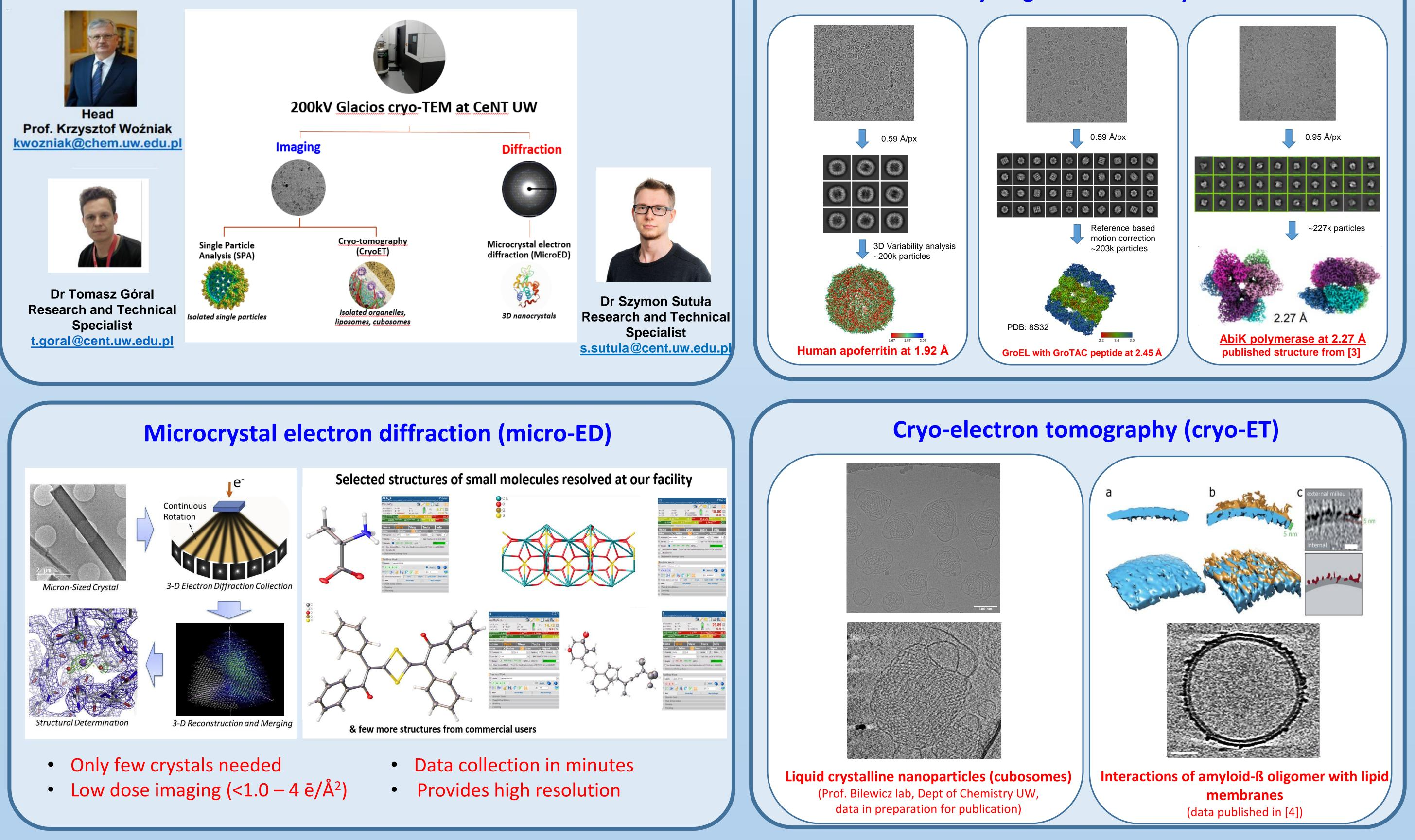
and electron diffraction, respectively) and some additional auxiliary equipment for plunge freezing and grid preparation for both imaging and diffraction experiments.



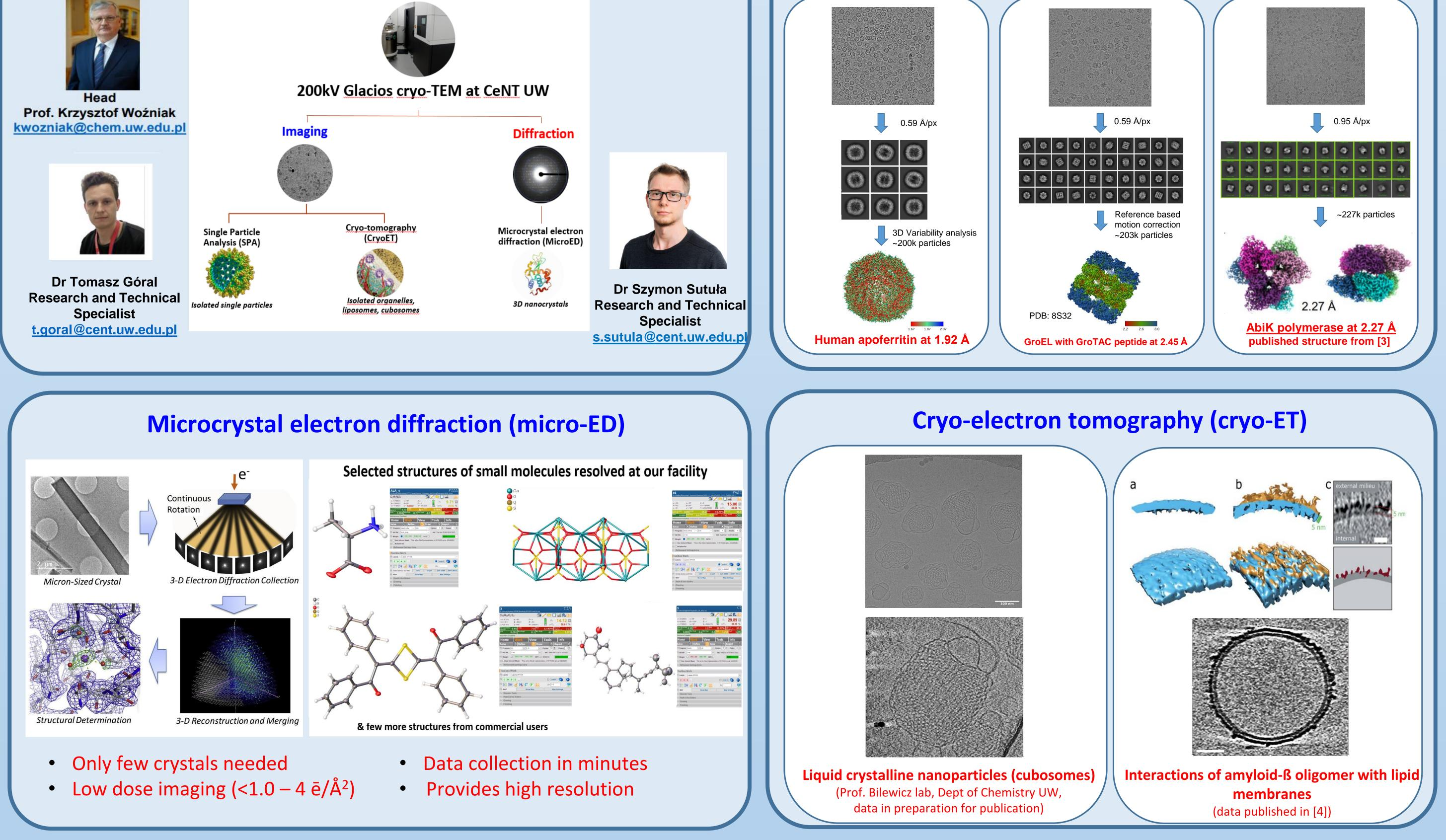
What we can offer?

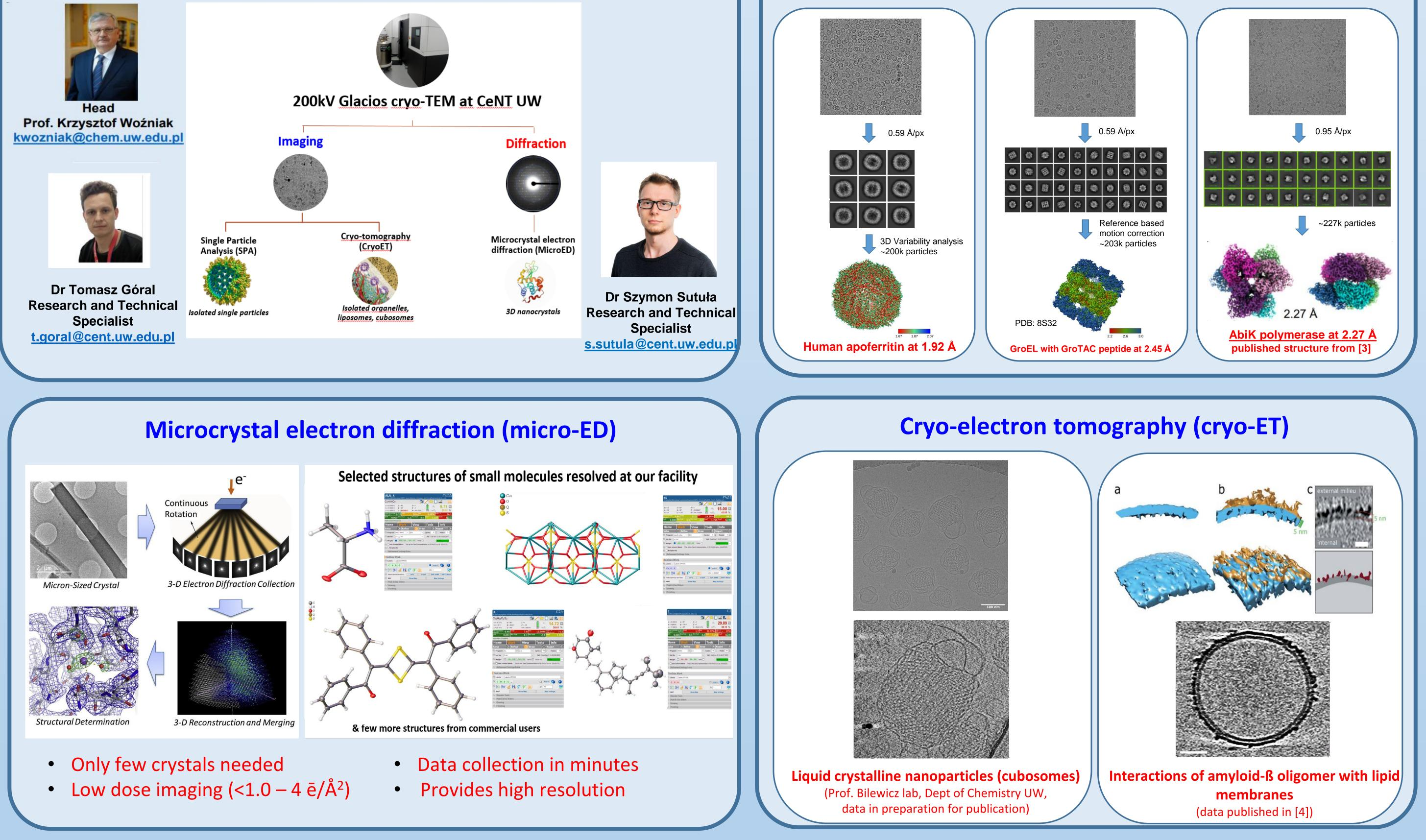
Head

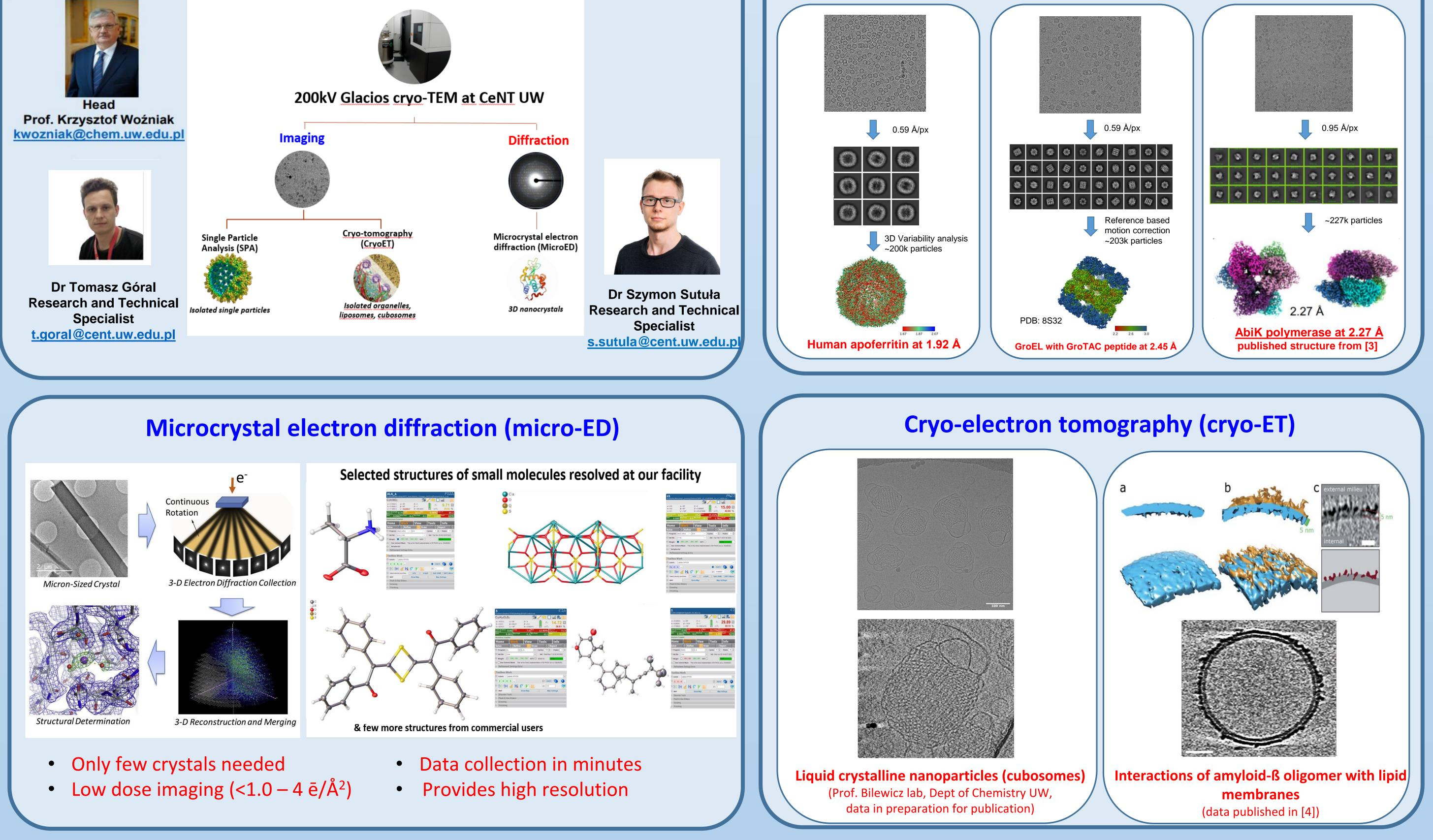




Our Glacios microscope can yield high resolution structures by Single Particle Analysis

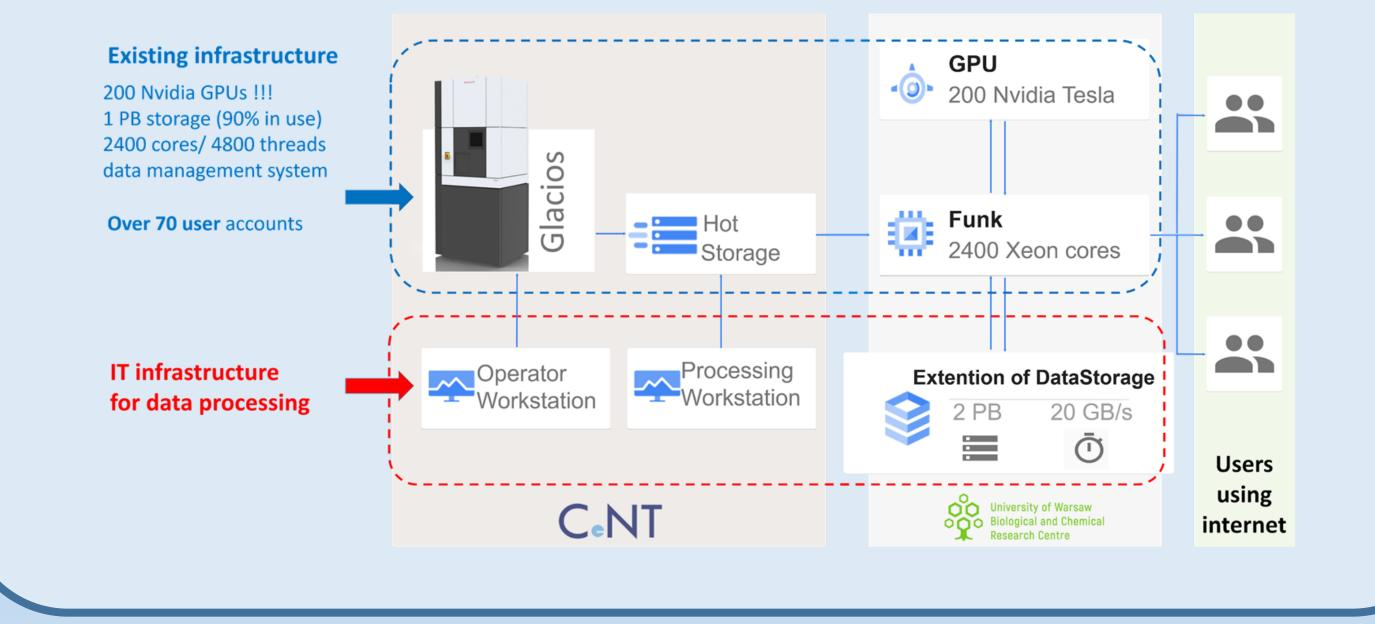






Open access policy

Our IT infrastructure for storing and processing cryo-EM data



We welcome users from both academia and industry. Recent users include:

- Internal (from UW): Centre of New Technologies, Biological and Chemical Research Centre, • **Department of Chemistry**
- External (outside UW): IIMCB, Warsaw, University of Gdansk, Institute of Physical Chemistry, PAS, IBB PAS
- Commercial: Cellis Sp. z.o.o, Pikralida Sp. z.o.o, CelonPharma Sp. z.o.o.

Recent publications of our users

[1]. Wanat M, Jha K K, Chodkiewicz M, Kutner A, Gruza B, Góral T, Dominiak P M, Woźniak K W, Structures of Vitamin D Analogues by Electron Diffraction, Bioorganic Chemistry (2024) submitted

[2]. Izert-Nowakowska M., Klimecka M., Antosiewicz A., Wróblewski K., Bandyra K., Góral T.K., Kmiecik K., Serwa R.A., Górna M.W. Depletion of essential GroEL protein in Escherichia coli using Clp-Interacting Peptidic Protein Erasers (CLIPPERs). bioRxiv 2024.02.29.582761

[3]. Figiel M, Gapińska M, Czarnocki-Cieciura M, Zajko W, Sroka M, Skowronek K, Nowotny M. Mechanism of protein-primed template-independent DNA synthesis by Abi polymerases. Nucleic Acids Res. 2022 Sep 23;50(17):10026-10040. [4]. Tian Y, Liang R, Kumar A, Szwedziak P, Viles JH. 3D-visualization of amyloid-β oligomer interactions with lipid membranes by

cryo-electron tomography. Chem Sci. 2021 Mar 31;12(20):6896-6907.